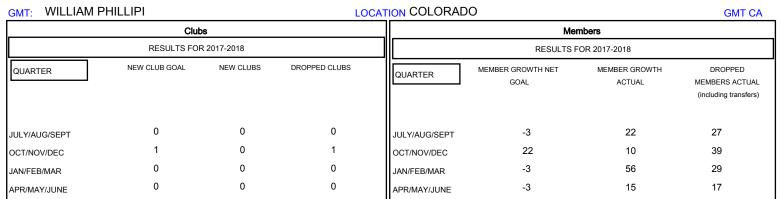
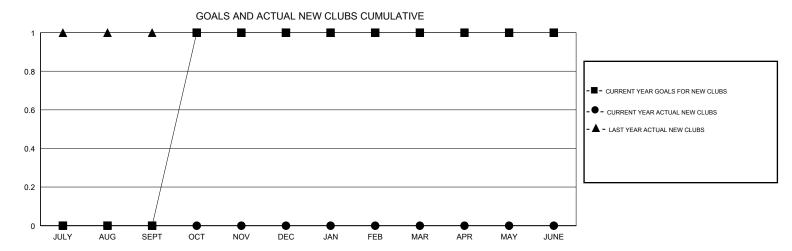


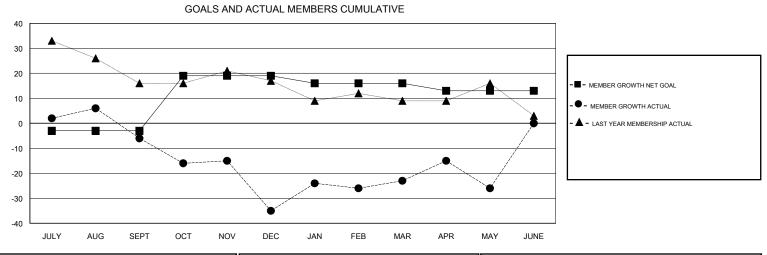
MONTHLY MEMBERSHIP PROGRESS REPORT

District 6 NE

Results as of: 05/31/2018







DROPPED CLUBS: 1		23 CLUBS OF 44 ADDED 1 OR MORE NEW MEMBERS	GENDER DISTRIBUTION MALE 685 (67.55%) FEMALE 329 (32.45%)	
DROPPED MEMBERS			Women Percentage Fiscal Year Goal: 35%	
DECEASED	11	CLICK HERE FOR CUMULATIVE MEMBERSHIP DATA	TOTAL FAMILY UNIT MEMBERS	255
CLUB CANCELLED OTHER	11 89		FAMILY MEMBERS PAYING HALF	131
TOTAL	111		5020	